## **SIEMENS**

Data sheet 3RV2021-1DA10



Circuit breaker size S0 for motor protection, CLASS 10 A-release 2.2...3.2 A N release 42 A screw terminal Standard switching capacity



product brand name	SIRIUS
product designation	Circuit breaker
design of the product	For motor protection
product type designation	3RV2
General technical data	
size of the circuit-breaker	S0
size of contactor can be combined company-specific	S00, S0
product extension auxiliary switch	Yes
power loss [W] for rated value of the current	
<ul> <li>at AC in hot operating state</li> </ul>	7.25 W
<ul> <li>at AC in hot operating state per pole</li> </ul>	2.4 W
insulation voltage with degree of pollution 3 at AC rated value	690 V
surge voltage resistance rated value	6 kV
shock resistance according to IEC 60068-2-27	25g / 11 ms
mechanical service life (operating cycles)	
<ul> <li>of the main contacts typical</li> </ul>	100 000
of auxiliary contacts typical	100 000
electrical endurance (operating cycles) typical	100 000
reference code according to IEC 81346-2	Q
Substance Prohibitance (Date)	10/01/2009
SVHC substance name	Lead - 7439-92-1
Weight	0.355 kg
Ambient conditions	
installation altitude at height above sea level maximum	2 000 m
ambient temperature	
<ul> <li>during operation</li> </ul>	-20 +60 °C
during storage	-50 +80 °C
during transport	-50 +80 °C
relative humidity during operation	10 95 %
Environmental footprint	
Global Warming Potential [CO2 eq] total	75.078 kg
Global Warming Potential [CO2 eq] during manufacturing	2.68 kg
global warming potential [CO2 eq] during sales	0.143 kg
Global Warming Potential [CO2 eq] during operation	72.7 kg
Global Warming Potential [CO2 eq] after end of life	-0.445 kg
Siemens Eco Profile (SEP)	Siemens EcoTech
Main circuit	

number of poles for main current circuit	3
adjustable current response value current of the current-	22 3.2 A
dependent overload release	Z.Z J.Z A
operating voltage	
• rated value	20 690 V
• at AC-3 rated value maximum	690 V
• at AC-3e rated value maximum	690 V
operating frequency rated value	50 60 Hz
operational current rated value	3.2 A
operational current	
• at AC-3 at 400 V rated value	3.2 A
• at AC-3e at 400 V rated value	3.2 A
operating power	
• at AC-3	
— at 230 V rated value	0.6 kW
— at 400 V rated value	1.1 kW
— at 500 V rated value	1.5 kW
— at 690 V rated value	2.2 kW
• at AC-3e	
— at 230 V rated value	0.6 kW
— at 400 V rated value	1.1 kW
— at 500 V rated value	1.5 kW
— at 690 V rated value	2.2 kW
operating frequency	
• at AC-3 maximum	15 1/h
• at AC-3e maximum	15 1/h
Auxiliary circuit	
number of NC contacts for auxiliary contacts	0
number of NO contacts for auxiliary contacts	0
number of CO contacts for auxiliary contacts	0
Dueto stive and manitaring functions	
Protective and monitoring functions	
product function	
	No
product function	No Yes
product function • ground fault detection	
product function  • ground fault detection  • phase failure detection	Yes
product function  ■ ground fault detection  ■ phase failure detection  trip class	Yes CLASS 10
product function	Yes CLASS 10
product function	Yes CLASS 10 thermal
product function	Yes CLASS 10 thermal
product function	Yes CLASS 10 thermal  100 kA 100 kA
product function	Yes CLASS 10 thermal  100 kA 100 kA
product function	Yes CLASS 10 thermal  100 kA 100 kA
product function	Yes CLASS 10 thermal  100 kA 100 kA 100 kA 100 kA
product function	Yes CLASS 10 thermal  100 kA 100 kA 100 kA 100 kA
product function	Yes CLASS 10 thermal  100 kA 100 kA 100 kA 100 kA
product function	Yes CLASS 10 thermal  100 kA 100 kA 100 kA 100 kA 100 kA
product function	Yes CLASS 10 thermal  100 kA 100 kA 100 kA 100 kA 10 kA 100 kA 100 kA
product function	Yes CLASS 10 thermal  100 kA 100 kA 100 kA 100 kA 10 kA 100 kA 100 kA
product function	Yes CLASS 10 thermal  100 kA
product function	Yes CLASS 10 thermal  100 kA 100 kA 100 kA 100 kA 10 kA 10 kA 100 kA 100 kA 100 kA 100 kA
product function	Yes CLASS 10 thermal  100 kA 100 kA 100 kA 100 kA 10 kA 10 kA  100 kA 100 kA 100 kA 100 kA 100 kA
product function	Yes CLASS 10 thermal  100 kA 100 kA 100 kA 100 kA 10 kA  100 kA 100 kA 100 kA 100 kA 3.2 A 3.2 A
product function	Yes CLASS 10 thermal  100 kA 101 hA 100 kA 100 kA 100 kA 100 kA 100 kA 100 kA
product function	Yes CLASS 10 thermal  100 kA 100 kA 100 kA 100 kA 10 kA  100 kA 100 kA 100 kA 100 kA 3.2 A 3.2 A
product function	Yes CLASS 10 thermal  100 kA 00 kA 10 hA 10 hA 42 A
product function	Yes CLASS 10 thermal  100 kA 10 hA 10 h
product function	Yes CLASS 10 thermal  100 kA 42 A  3.2 A 3.2 A 3.2 A  0.1 hp 0.25 hp 0.75 hp
product function	Yes CLASS 10 thermal  100 kA 20 kA 100 kA 10
product function	Yes CLASS 10 thermal  100 kA 42 A  3.2 A 3.2 A 3.2 A  0.1 hp 0.25 hp 0.75 hp

product function short circuit protection	Yes
design of the short-circuit trip	magnetic
Installation/ mounting/ dimensions	••
mounting position	any
fastening method	screw and snap-on mounting onto 35 mm DIN rail according to DIN EN 60715
height	97 mm
width	45 mm
depth	97 mm
required spacing	
with side-by-side mounting at the side	0 mm
• for grounded parts at 400 V	
— downwards	30 mm
— upwards	30 mm
— at the side	9 mm
• for live parts at 400 V	
— downwards	30 mm
— upwards	30 mm
— at the side	9 mm
• for grounded parts at 500 V	
— downwards	30 mm
— upwards	30 mm
— at the side	9 mm
• for live parts at 500 V	
— downwards	30 mm
— upwards	30 mm
— at the side	9 mm
• for grounded parts at 690 V	
— downwards	50 mm
— upwards	50 mm
— backwards	0 mm
— at the side	30 mm
— forwards	0 mm
• for live parts at 690 V	
— downwards	50 mm
— upwards	50 mm
— backwards	0 mm
— at the side	30 mm
— forwards	0 mm
Connections/ Terminals	
type of electrical connection	
for main current circuit	screw-type terminals
arrangement of electrical connectors for main current	Top and bottom
circuit	
type of connectable conductor cross-sections	
for main contacts	
— solid or stranded	2x (1 2.5 mm²), 2x (2.5 10 mm²)
<ul> <li>finely stranded with core end processing</li> </ul>	2x (1 2.5 mm²), 2x (2.5 6 mm²), 1x 10 mm²
for AWG cables for main contacts	2x (16 12), 2x (14 8)
tightening torque	
for main contacts with screw-type terminals	2 2.5 N·m
design of screwdriver shaft	Diameter 5 to 6 mm
size of the screwdriver tip	Pozidriv size 2
design of the thread of the connection screw	
for main contacts	M4
Safety related data	
product function suitable for safety function	Yes
suitability for use	
<ul> <li>safety-related switching on</li> </ul>	No
safety-related switching OFF	Yes
service life maximum	10 a
test wear-related service life necessary	Yes

40 %
50 %
5 000
50 FIT
3
Yes
Type A
10 a
IP20
finger-safe, for vertical contact from the front
Handle



Confirmation







<u>KC</u>

General Product Approval

For use in hazardous locations

**Test Certificates** 

Marine / Shipping







Type Test Certificates/Test Report

Special Test Certific-<u>ate</u>



Marine / Shipping









**Miscellaneous** 

other

other

Railway

Environment

Confirmation



Special Test Certific-<u>ate</u>

Confirmation



Siemens EcoTech



**Environment** 

**Environmental Confirmations** 

Information on the packaging

om/cs/ww/en/view/109813875 Information- and Downloadcenter (Catalogs, Brochures,...)

https://www.siemens.com/ic10

Industry Mall (Online ordering system)

https://mall.industry.siemens.com/mall/en/en/Catalog/product?mlfb=3RV2021-1DA10

Cax online generator

http://support.automation.siemens.com/WW/CAXorder/default.aspx?lang=en&mlfb=3RV2021-1DA10

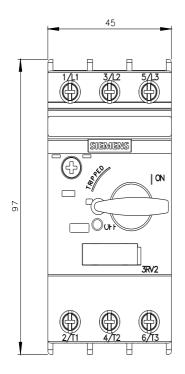
Service&Support (Manuals, Certificates, Characteristics, FAQs,...) <a href="https://support.industry.siemens.com/cs/ww/en/ps/3RV2021-1DA10">https://support.industry.siemens.com/cs/ww/en/ps/3RV2021-1DA10</a>

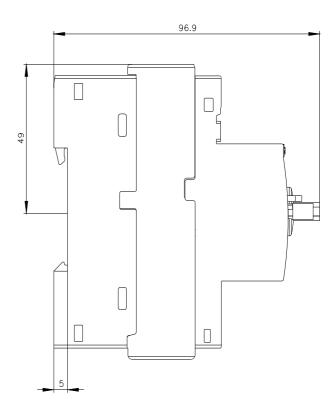
Image database (product images, 2D dimension drawings, 3D models, device circuit diagrams, EPLAN macros, ...) <a href="http://www.automation.siemens.com/bilddb/cax\_de.aspx?mlfb=3RV2021-1DA10&lang=en">http://www.automation.siemens.com/bilddb/cax\_de.aspx?mlfb=3RV2021-1DA10&lang=en</a>

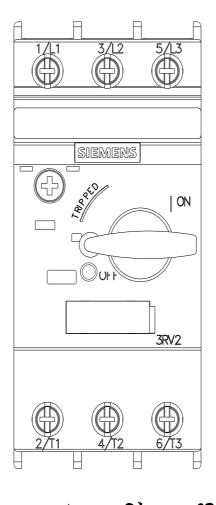
Characteristic: Tripping characteristics, I²t, Let-through current

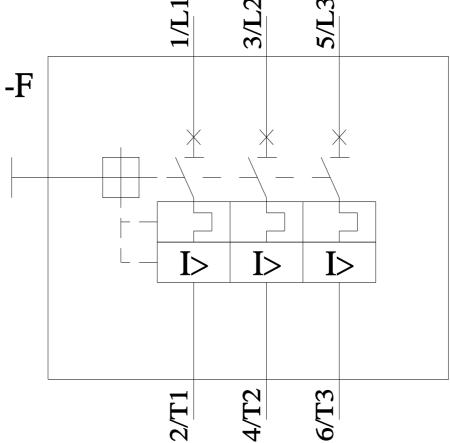
https://support.industry.siemens.com/cs/ww/en/ps/3RV2021-1DA10/char

Further characteristics (e.g. electrical endurance, switching frequency)
http://www.automation.siemens.com/bilddb/index.aspx?view=Search&mlfb=3RV2021-1DA10&objecttype=14&gridview=view1









last modified: 11/6/2024 🖸